January Update Jack London Improvement District



Clean & Safe Program Statistics

January 2021 through December 2021

		JAN	FEB	MAR	APR	MAY	JUN	JUL	AUG	SEP	ост	NOV	DEC	TOTAL
Business Contacts	'21	13	2	12	8	12	2	3		-		6	1	59
Car Break-In	'21	3	5	9	25	58	41	116	44	59	62	73	42	537
Escorts	'21	26	6	16	7	11	1	+	-	1		-	-	68
Graffiti - Removed	'21	14	255	61	21	85	10	-	29	25	-	193	10	703
Hospitality Contacts	'21	173	341	650	1447	498	660	1256	706	817	729	1470	1121	9868
Illegal Dumping	'21	102	67	81	23	15	103	27	17	31	69	84	29	648
Stickers/Flyers/Posters Removed	'21	221	314	247	226	190	101	126	50	101	31	398	232	2237
Trash (lbs)	'21	14070	8642	10052	7778	15044	12423	10978	12691	7259	1910	7046	2363	110256
Weed Abatement (block faces)	'21	14	56	65	226	50	20	6	17	4	75	81	176	790



Jack London Focus on Community Safety



Jack London Welcomes First Responders

Look for window display at participating sponsored merchants







Welcome New Businesses

Shada Build & Design **Mosaic Mediterranean Cafe Spero Foods** The Busy Wife **Eclipse Foods Heluna Health Cod Damn Fish & Chips**









Heluna Health **EMPOWERING POPULATION HEALTH INITIATIVES SINCE 1969**









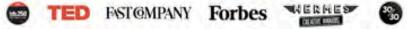










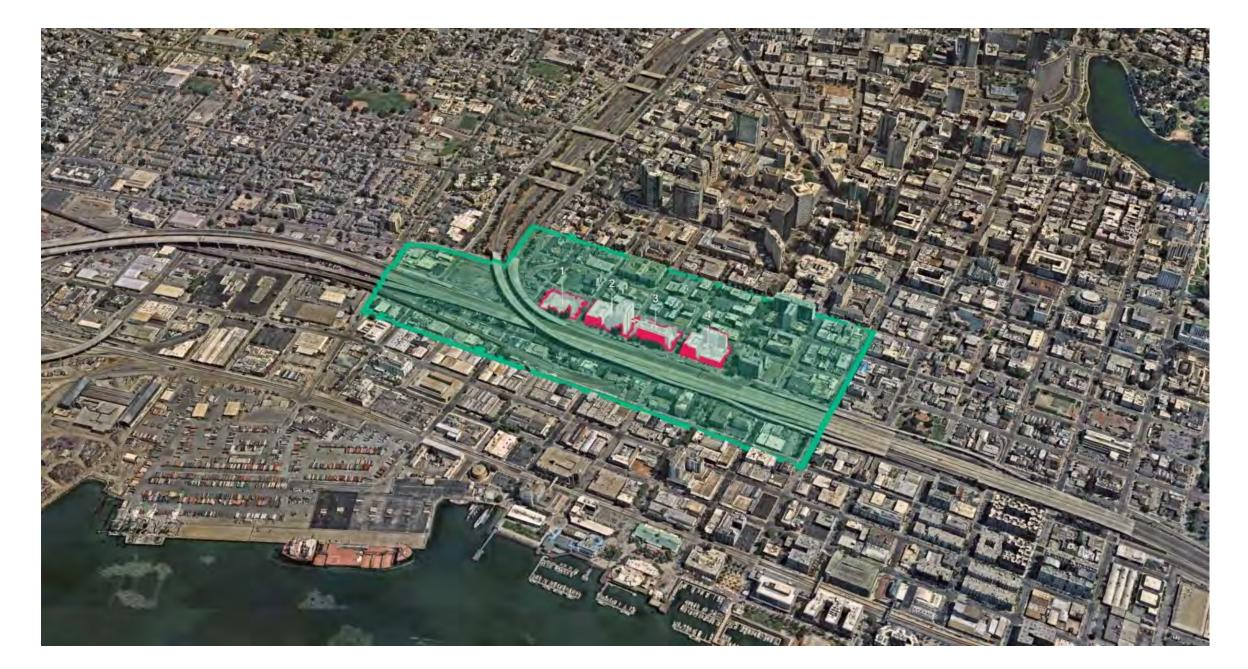





Site of National Design Competition

Urban Land Institute / Hines Graduate Student Development Proposal Competition Finals to be presented in JLS 4/2022

Thank You Ener and Jen for shaping the brief







Annual Update Mailed

- Financial Summary
- Annual Clean & Safe Program Statistics
- Impact Highlights
- -Invitation to Get Involved

